

# FFA40UP35S 40 A, 350 V Ultrafast Diode

### **Features**


- Ultrafast Recovery, t<sub>rr</sub> < 55ns (@ I<sub>F</sub> = 40 A)
- Max. Forward Voltage, V<sub>F</sub> =1.6 V(T<sub>c</sub> = 25 °C)
- Reverse Voltage: V<sub>RRM</sub> = 350 V
- · Avalanche Energy Rated
- · RoHS Compliant

## **Applications**

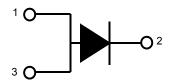
- · General Purpose
- · SMPS, Free-Wheeling Diode for Motor Application
- · Power Switching Circuits, Welder, UPS

## Description

The FFA40UP35S is an ultrafast diode with low forward voltage drop and rugged UIS capability. This device is intended for use as freewheeling and clamping diodes in a variety of switching power supplies and other power switching applications. It is specially suited for use in switching power supplies and industrial applicationa as welder and UPS application.



1. Anode 2. Cathode 3. Anode



1. Anode 2. Cathode 3. Anode

# **Absolute Maximum Ratings** $T_C = 25^{\circ}C$ unless otherwise noted

Symbol	Parameter	Ratings	Unit	
$V_{RRM}$	Peak Repetitive Reverse Voltage	350	V	
$V_{RWM}$	Working Peak Reverse Voltage	350	V	
V <sub>R</sub>	DC Blocking Voltage	350	V	
I <sub>F(AV)</sub>	Average Rectified Forward Current @ T <sub>C</sub> = 111°C	40	Α	
I <sub>FSM</sub>	Non-repetitive Peak Surge Current 60Hz Single Half-Sine Wave	300	Α	
T <sub>J</sub> , T <sub>STG</sub>	Operating and Storage Temperature Range	-65 to +150	°С	

### **Thermal Characteristics**

Symbol	Parameter	Ratings	Unit
$R_{\theta JC}$	Maximum Thermal Resistance, Junction to Case	0.8	°C/W

## **Package Marking and Ordering Information**

Part Number	Top Mark	Package	Packing Method	Reel Size	Tape Width	Quantity
FFA40UP35STU	F40UP35S	TO-3P Tube		N/A	N/A	30

# **Electrical Characteristics** $T_C = 25^{\circ}C$ unless otherwise noted

Symbol	Parameter		Min.	Тур.	Max.	Unit
V <sub>F</sub> 1	I <sub>F</sub> = 40 A I <sub>F</sub> = 40 A	$T_{\rm C} = 25^{\rm o}{\rm C}$ $T_{\rm C} = 125^{\rm o}{\rm C}$		-	1.6 1.5	٧
I <sub>R</sub> 1	V <sub>R</sub> = 350 V V <sub>R</sub> = 350 V	$T_{\rm C} = 25^{\rm o}{\rm C}$ $T_{\rm C} = 125^{\rm o}{\rm C}$		-	100 500	μА
t <sub>rr</sub>	$I_F = 1 \text{ A, } di_F/dt = 100 \text{ A/}\mu\text{s, V}_R = 30 \text{ V}$ $I_F = 40 \text{ A, } di_F/dt = 200 \text{ A/}\mu\text{s, V}_R = 230 \text{ V}$	T <sub>C</sub> = 25°C	-	26 28	53 55	ns
t <sub>a</sub> t <sub>b</sub> Q <sub>rr</sub>	$I_F = 40 \text{ A}, \text{ di}_F/\text{dt} = 200 \text{ A/}\mu\text{s}, \text{ V}_R = 230 \text{V}$	T <sub>C</sub> = 25°C	:	17 11 36		ns ns nC
W <sub>AVL</sub>	Avalanche Energy ( L = 40 mH)	1	20	-	-	mJ

Notes: 1: Pulse: Test Pulse width =  $300\mu s$ , Duty Cycle = 2%

### **Test Circuit and Waveforms**

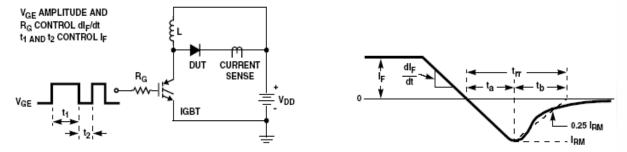


Figure 1. Diode Reverse Recovery Test Circuit & Waveform

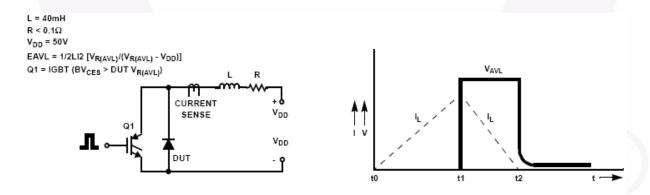


Figure 2. Unclamped Inductive Switching Test Circuit & Waveform

# **Typical Performance Characteristics**

Figure 3. Typical Forward Voltage Drop vs. Forward Current

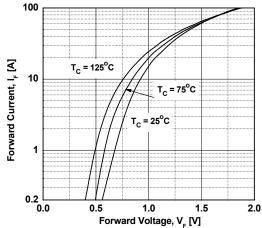


Figure 5. Typical Junction Capacitance



Figure 4. Typical Reverse Current vs.
Reverse Voltage

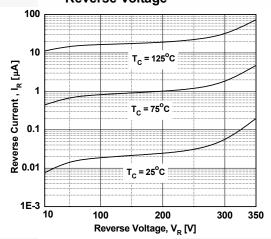


Figure 6. Typical Reverse Recovery Time vs. di<sub>F</sub>/dt

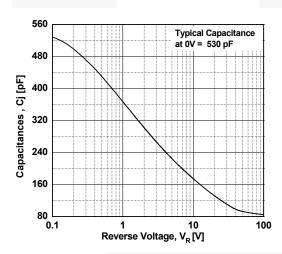


Figure 7. Typical Reverse Recovery Current vs. di<sub>F</sub>/dt

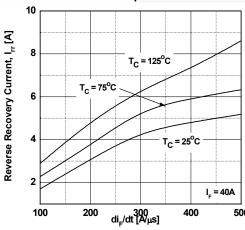
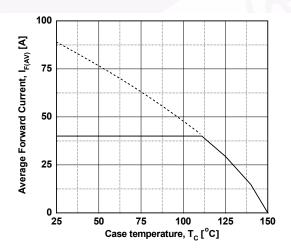


Figure 8. Forward Current Derating Curve



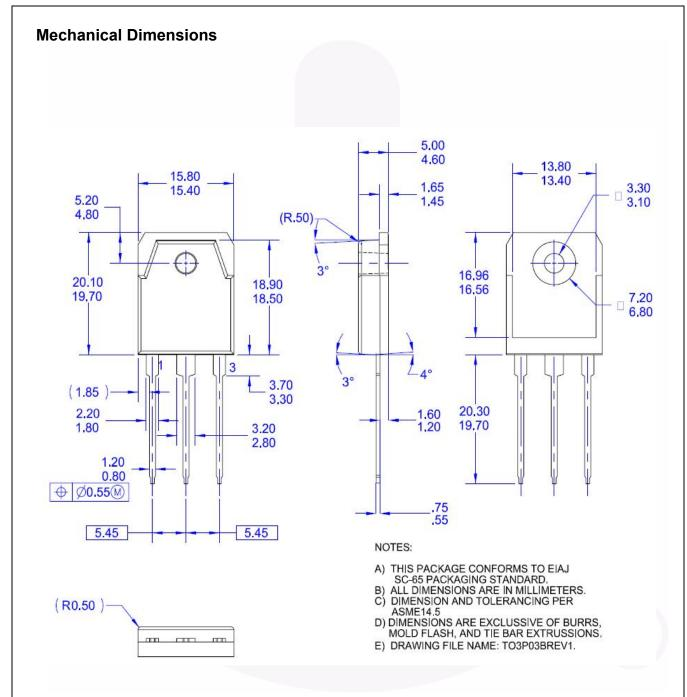


Figure 9. TO-3P 3L - 3LD, T03, PLASTIC, EIAJ SC-65

Package drawings are provided as a service to customers considering Fairchild components. Drawings may change in any manner without notice. Please note the revision and/or date on the drawing and contact a Fairchild Semiconductor representative to verify or obtain the most recent revision. Package specifications do not expand the terms of Fairchild's worldwide terms and conditions, specifically the warranty therein, which covers Fairchild products.

Always visit Fairchild Semiconductor's online packaging area for the most recent package drawings:

http://www.fairchildsemi.com/package/packageDetails.html?id=PN TT3P0-003.





### **TRADEMARKS**

The following includes registered and unregistered trademarks and service marks, owned by Fairchild Semiconductor and/or its global subsidiaries, and is not intended to be an exhaustive list of all such trademarks.

F-PFS™ FRFET® AX-CAP® BitSiC™ Global Power Resource<sup>SM</sup> Build it Now™ GreenBridge™ CorePLUS™ Green FPS™

CorePOWER™ Green FPS™ e-Series™  $CROSSVOLT^{TM}$ Gmax™

GTO™ CTL™ IntelliMAX™ Current Transfer Logic™ ISOPLANAR™ DEUXPEED®

Dual Cool™ Marking Small Speakers Sound Louder EcoSPARK®

and Better™ EfficentMax™ MegaBuck™ ESBC™ MICROCOUPLER™ MicroFET™

MicroPak™ MicroPak2™ Fairchild® MillerDrive™ Fairchild Semiconductor® MotionMax™ FACT Quiet Series™ FACT® mWSaver<sup>0</sup> OptoHiT™ FAST<sup>®</sup> OPTOLOGIC® FastvCore™ OPTOPLANAR® FETBench™

PowerTrench® PowerXS™

Programmable Active Droop™

QS™ Quiet Series™ RapidConfigure™ тм

Saving our world, 1mW/W/kW at a time™

SignalWise™ SmartMax™ SMART START™

Solutions for Your Success™

SPM® STEALTH™ SuperFET<sup>®</sup> SuperSOT™-3 SuperSOT™-6 SuperSOT™-8 SupreMOS® SvncFET™

SYSTEM ®\*

GENERAL TinyBoost<sup>6</sup> TinyBuck<sup>®</sup> TinyCalc™ TinyLogic<sup>®</sup> TINYOPTO™ TinyPower™ TinyPWM™ TinyWire™ TranSiC™ TriFault Detect™ TRUECURRENT®\* μSerDes™

Svnc-Lock™

**UHC®** Ultra FRFET™ UniFET™ VCX™ VisualMax™ VoltagePlus™ XSTN

\*Trademarks of System General Corporation, used under license by Fairchild Semiconductor.

### DISCLAIMER

FPS™

FAIRCHILD SEMICONDUCTOR RESERVES THE RIGHT TO MAKE CHANGES WITHOUT FURTHER NOTICE TO ANY PRODUCTS HEREIN TO IMPROVE RELIABILITY, FUNCTION, OR DESIGN. FAIRCHILD DOES NOT ASSUME ANY LIABILITY ARISING OUT OF THE APPLICATION OR USE OF ANY PRODUCT OR CIRCUIT DESCRIBED HEREIN; NEITHER DOES IT CONVEY ANY LICENSE UNDER ITS PATENT RIGHTS, NOR THE RIGHTS OF OTHERS. THESE SPECIFICATIONS DO NOT EXPAND THE TERMS OF FAIRCHILD'S WORLDWIDE TERMS AND CONDITIONS. SPECIFICALLY THE WARRANTY THEREIN, WHICH COVERS THESE PRODUCTS.

LIFE SUPPORT POLICY FAIRCHILD'S PRODUCTS ARE NOT AUTHORIZED FOR USE AS CRITICAL COMPONENTS IN LIFE SUPPORT DEVICES OR SYSTEMS WITHOUT THE EXPRESS WRITTEN APPROVAL OF FAIRCHILD SEMICONDUCTOR CORPORATION.

- Life support devices or systems are devices or systems which, (a) are intended for surgical implant into the body or (b) support or sustain life, and (c) whose failure to perform when properly used in accordance with instructions for use provided in the labeling, can be reasonably expected to result in a significant injury of the user.
- A critical component in any component of a life support, device, or system whose failure to perform can be reasonably expected to cause the failure of the life support device or system, or to affect its safety or effectiveness

### **ANTI-COUNTERFEITING POLICY**

Fairchild Semiconductor Corporation's Anti-Counterfeiting Policy. Fairchild's Anti-Counterfeiting Policy is also stated on our external website, www.Fairchildsemi.com, under Sales Support.

Counterfeiting of semiconductor parts is a growing problem in the industry. All manufactures of semiconductor products are experiencing counterfeiting of their parts. Customers who inadvertently purchase counterfeit parts experience many problems such as loss of brand reputation, substandard performance, failed application, and increased cost of production and manufacturing delays. Fairchild is taking strong measures to protect ourselves and our customers from the proliferation of counterfeit parts. Fairchild strongly encourages customers to purchase Fairchild parts either directly from Fairchild or from Authorized Fairchild Distributors who are listed by country on our web page cited above. Products customers buy either from Fairchild directly or from Authorized Fairchild Distributors are genuine parts, have full traceability, meet Fairchild's quality standards for handing and storage and provide access to Fairchild's full range of up-to-date technical and product information. Fairchild and our Authorized Distributors will stand behind all warranties and will appropriately address and warranty issues that may arise. Fairchild will not provide any warranty coverage or other assistance for parts bought from Unauthorized Sources. Fairchild is committed to combat this global problem and encourage our customers to do their part in stopping this practice by buying direct or from authorized distributors.

### PRODUCT STATUS DEFINITIONS **Definition of Terms**

Datasheet Identification Product Status		Definition
Advance Information Formative / In Design		Datasheet contains the design specifications for product development. Specifications may change in any manner without notice.
Preliminary	First Production	Datasheet contains preliminary data; supplementary data will be published at a later date. Fairchild Semiconductor reserves the right to make changes at any time without notice to improve design.
No Identification Needed	Full Production	Datasheet contains final specifications. Fairchild Semiconductor reserves the right to make changes at any time without notice to improve the design.
Obsolete	Not In Production	Datasheet contains specifications on a product that is discontinued by Fairchild Semiconductor. The datasheet is for reference information only.

Rev. 166